Arval Apollo Taxonomy Drupal 8





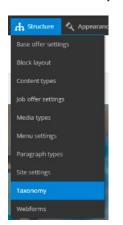




Taxonomy

Taxonomy are accessible here:

Structure > Taxonomy




Search the taxonomy you want to edit or create and click on "List terms":



Click on edit to modify an existing Taxonomy:



Or click on "Add term" to create one:



Webstore

You may encounter the following field:

Webstore code

BRA152

It can only be apply for website with webstore. This field is not mandatory.

When an offer is import from the webstore the following taxonomy are automatically created in the back-office:

- Apollo Brand model
- Apollo Fuel Type
- Apollo Offer transmission type
- Apollo Option/category-topic
- Apollo Vehicle category
- Apollo Offer Duration
- Apollo Offer Mileage

Summary

•	<u> Apollo - Brand model</u>	p.04
•	<u> Apollo - Downpayment</u>	p.10
•	<u> Apollo - Fuel type</u>	p.12
•	Apollo - LCV - Number of seats	p.13
•	Apollo - LCV - Segment	p.14
•	Apollo - LCV - Size	p.15
•	Apollo - LCV - Volume	p.16
•	Apollo - Marketing Flag	p.17
•	Apollo - Offer Duration	p.19
•	<u> Apollo - Offer Mileage</u>	p.23
•	<u> Apollo - Offer transmission type</u>	p.27
•	<u> Apollo - Offer services</u>	p.28
•	<u> Apollo - Offer services pack</u>	p.30
•	<u> Apollo - Option/category-topic</u>	p.32
•	<u> Apollo - Vehicle category</u>	p.36
•	"Corporate" taxonomy	p.39

Apollo - Brand model

"Apollo - Brand model" taxonomy are used to create and define the offer brand and model.

It is also use to create brand pages like below with offers slider.

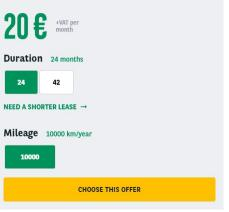


mechanical components.

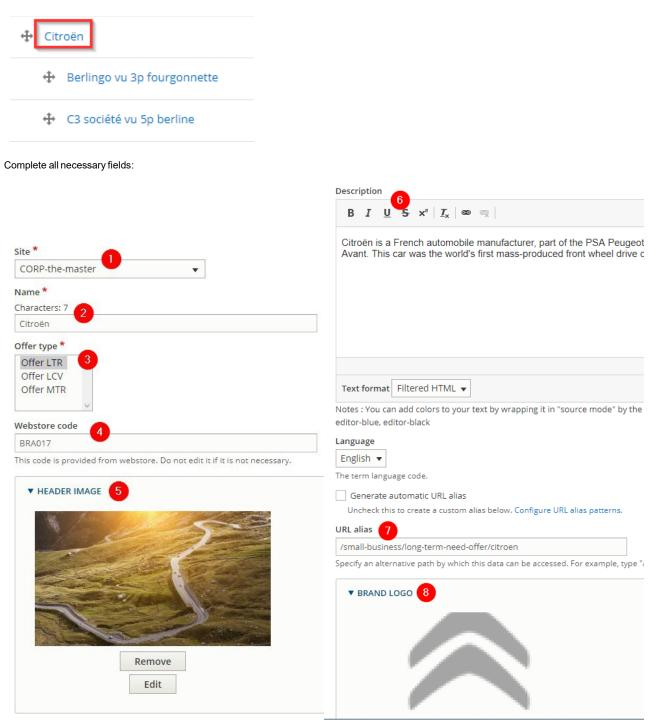
CITROEN C3 SOCIÉTÉ VU 5P BERLINE PURETECH 82 S&S BVM FEEL

PURETECH 82 S&S BVM FEEL





First level - MAKE



	CITROËD
	Remove
	Edit
	VEHICLE CATEGORIES
•	METATAGS * 🕛
Co To wł	METATAGS * Infigure the meta tags below. view a summary of the individual meta tags and the pattern for a specific co isereas using the [node:field_keywords] automatically inserts the "keywords" owse available tokens.
Co To wł	nfigure the meta tags below. view a summary of the individual meta tags and the pattern for a specific co nereas using the [node:field_keywords] automatically inserts the "keywords"
Co To wł	nfigure the meta tags below. view a summary of the individual meta tags and the pattern for a specific co nereas using the [node:field_keywords] automatically inserts the "keywords" owse available tokens.
Co To wł	nfigure the meta tags below. view a summary of the individual meta tags and the pattern for a specific co ereas using the [node:field_keywords] automatically inserts the "keywords" owse available tokens. ■ BASIC TAGS
Co To wł	nfigure the meta tags below. view a summary of the individual meta tags and the pattern for a specific co- iereas using the [node:field_keywords] automatically inserts the "keywords" owse available tokens. * BASIC TAGS Simple meta tags.
Co To wł	Infigure the meta tags below. view a summary of the individual meta tags and the pattern for a specific co- iereas using the [node:field_keywords] automatically inserts the "keywords" owse available tokens. BASIC TAGS Simple meta tags. Page title *
Co To wł	nfigure the meta tags below. view a summary of the individual meta tags and the pattern for a specific c iereas using the [node:field_keywords] automatically inserts the "keywords" owse available tokens. BASIC TAGS Simple meta tags. Page title * [term:name] [site:name] The text to display in the title bar of a visitor's web browser when they view thi
Co To wł	nfigure the meta tags below. view a summary of the individual meta tags and the pattern for a specific c iereas using the [node:field_keywords] automatically inserts the "keywords" owse available tokens. BASIC TAGS Simple meta tags. Page title * [term:name] [site:name] The text to display in the title bar of a visitor's web browser when they view thi site's name is automatically added. It is recommended that the title is no great

A boolean indicating whether the taxonomy is prevented from being indexed.

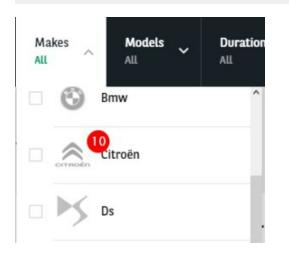
Save	Delete	

Number	Title	Description	
1	Site	Select the desire country you are working on Example: DK	
2	Name	Name of the Brand	
3	Offer type	Set "LTR, LCV and MTR"	
4	Webstore code	ID of the brand in the webstore API. (Automatically filled after import with webstore)	
5	Header image	Header image of the brand page	
6	Description	Description of the brand page	
7	URL Aalias	Can be use to modify URL format (Not recommanded)	
8	Brand logo	Logo use on the "All brands" page	
9	Visible	Always checked this box	
10	Offer list filter icon	Logo use on the LTR offer list	

11	Metatags	Meta data of the brand page
12	Prevent indexation	Always uncheck this box for brand taxonomy. If not the page will not be visible by google robot.



Citroën is a French automobile manufacturer, part of the PSA Peugeot Citroën group since 1976, founded in 1919 by French industrialist André-Gustave Citroën (1878–1935). In 1934, the firm established its reputation for innovative technology with the Traction Avant. This car was the world's first mass-produced front wheel drive car, and also one of the first to feature a unitary type body, with no chassis supporting the mechanical components.



Second level - Model



Site *
CORP-the-master
Name * 1
Characters: 24
C3 société vu 5p berline
Offer type *
Offer LTR Offer LCV Offer MTR
Webstore code
3788
This code is provided from webstore. Do not edit it if it is not necessary.

Number	Title	Description
1	Name	Name of the Model
2	Webstore code	ID of the model in the webstore API. (Automatically filled after import with webstore)

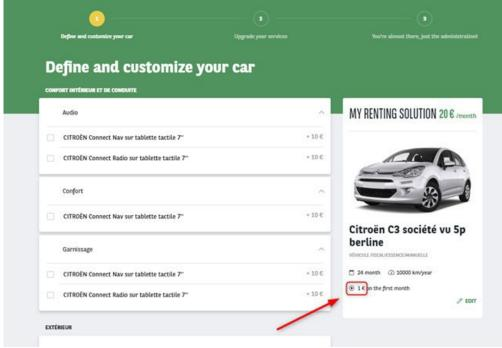
CITROEN C3 SOCIÉTÉ VU 5P BERLINE PURETECH 82 S&S BVM FEEL



ntan . A	Modeh Durauon " Mite,
	• C3\$oritlé VUSpbertint
17CFERS	Dt7t ross bad: SpSIN
	llan.ger W 2p pick'Vp
AUDI AS 2p 40RIUIO0T"15Ii	R ærw 4p piek-llp
408101001751	130 fastback Sp berline
	QDOSpsuv
	D∘mu 01w 4ppd-vp
	Dally w 4p cl\l s:sls doutlle n b l n e
	E•niro/Sp/btrUne
	Mini w lfi befline

Apollo - Downpayment

"Apollo - Downpayment" taxonomy are used to create and define the first month payment of offers.



Site * 🚺
CORP-the-master
Name * Characters: 2
0
Description 3
B <u>I</u> <u>U</u> S x [≥] <u>T</u> _x ⇔ ⊚
body p
Text format Filtered HTML 🔻

Number	Title	Description
1	Site	Select the desire country you are working on Example: DK

2	Name	Price of the downpayment	
3	Description	Not used	
4	Webstore code	ID of the brand in the webstore API. (Only after import with webstore)	

MINI Mini VU 3p Berline One D 95 ch Société

ONE D 95 CH SOCIÉTÉ





CHOOSE THIS OFFER A brief and concise summary of the page's content, preferably 150 characters or less. Where as the description meta tag may be used by search engines to display a snippet about the page in search results, the abstract tag may be used to archive a summary about the page. This meta tag is *no longer* supported by major search engines.

Apollo - Fuel Type

"Apollo - Fuel type" taxonomy are used to create and define the fuel type of offers.

Nissan E-nv200 vu 4p fourgon



DESCRIPTION OF THE BMW 13 / 5P / BERLINE

Basics	Caractéristiques to	echniques 💮 Confort intér	rieur et de conduite 🛛 🛱 Extérieur	Sécurité
Doors	5	Alimentazione E	Electrique Boîte de vitesses	Automatique

sed erat eu condimentum. Duis tincidunt ante ac lectus maximus lobortis. Nulla est orci, aliquet id bibendum sed, cursus in mi.

Vestibulum

Site * 1 CORP-the-master	
Name * 2 Characters: 0	
Diesel	
Description 3 B I <u>U</u> S x ^e <u>I</u> _x ∞ ≪	

Number	Title	Description
1	Site	Select the desire country you are working on Example: DK
2	Name	Name of the fuel
3	Description	Not used

Apollo - LCV - Number of seats

"Apollo - LCV - Number of seats" are used to create and define the number of seats in a offer model.

It is only apply to the Vans solution offer (LCV).

Work Segment	Vehicle Size Todos	Volume Todos	Number of seats Todos	Budget Todos
				RESET
OFFERS			3	
			4	
	••			
Necessary fields:				
Site * 🚺				
CORP-the-master	•			
Name * 2		_		
Characters: 1				
3				

Number	Title	Description
1	Site	Select the desire country you are working on Example: DK
2	Name	Number of seats
3	Description	Not used

Apollo - LCV - Segment

"Apollo - LCV - Segment" are used to create and define the work activity for the Van solutions filters.

It is only apply to the Vans solution offer.

Work Segment	Vehicle Size Todos	Volume Todos	Number of seats Todos	~	Budget 🗸 Todos
	RESET				
Transport and log	istics				
Construction					
Services		Citroi H1L1/D	ën Berlingo vu 3p	four	gonnette

Site * 1	
CORP-the-master	
Language English ▼ The term language code.	
Name * 2 Characters: 23	
Transport and logistics	
Description B I U $3 \times^{2}$ $ I_{x} \otimes \otimes $	

Number	Title	Description
1	Site	Select the desire country you are working on Example: DK
2	Name	Work space / Activity
3	Description	Not used

Apollo - LCV - Size

"Apollo - LCV - Size" are used to create and define the size of a vehicle for LCV.

It is only apply to the Vans solution offer (LCV).

NISSAN E-NV200 VU 4P FOURGON

H1 L1 ELECTRIQUE



Work Segment	Vehicle Size	Volume Todos	Number of seats Todos	Budget 🗸 Todos
		RE	ISET	
1 OFFERS	🗌 H1 L1			
	H2 L2			

CORP-the-master	•
Language	
English 🔻	
The term language code.	
Name * 2	
Characters: 5	

Number	Title	Description
1	Site	Select the desire country you are working on Example: DK
2	Name	Size format of the vehicle
3	Description	Not used

Apollo - LCV - Volume

"Apollo - LCV - Volume" are used to create and define the volume of a vehicle for LCV.

It is only apply to the Vans solution offer (LCV).

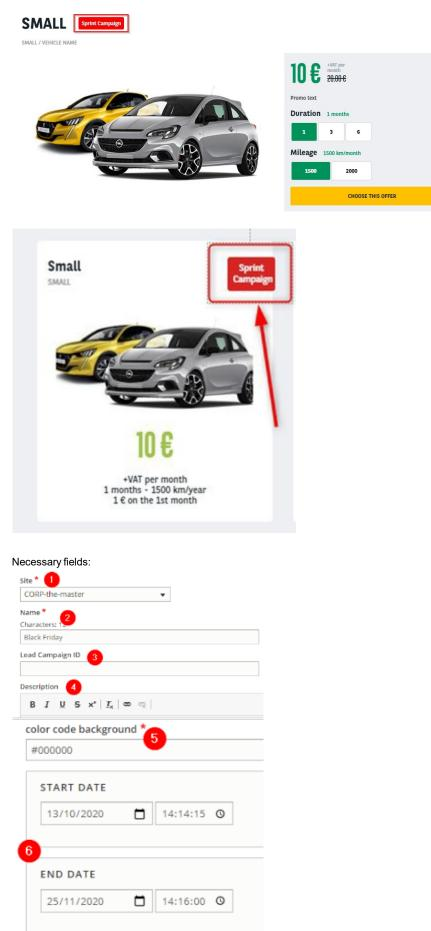
Work Segment	Vehicle Size Todos	Volume	Number of seats Todos	Budget 🗸 Todos
			RESET	
1 OFFERS		1 to 3 m3		
		4 to 7 m3		

CORP-the-master	•
anguage	
English 🔻	
The term language code.	
the terminanguage code.	
Name * 2	

Number	Title	Description
1	Site	Select the desire country you are working on Example: DK
2	Name	Volume of the vehicle
3	Description	Not used

Apollo - Marketing Flag

"Apollo - Marketing Flag" are used to create and define an information flag on the offers.





Number	Title	Description
1	Site	Select the desire country you are working on Example: DK
2	Name	Volume of the vehicle
3	Lead campaign ID	Use to define a campaign ID with saleforce tracking
4	Description	Not used
5	Color code background	Define the color of the flag
6	Start & End date	Define the appearance duration of the flag
7	Offer page banner	Put a banner on the offers with the marketing flag





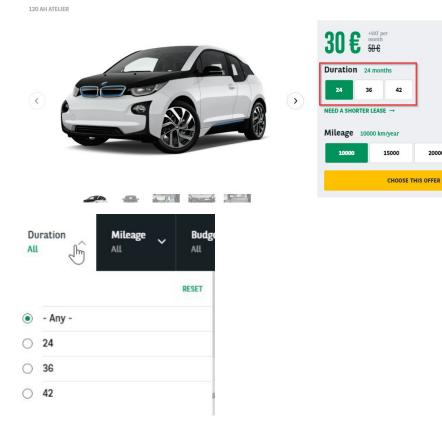
A brief and concise summary of the page's content, preferably 300 characters or less (150 char length could be the best choice). The description meta tag may be used by search engines to display a snippet about the page in search results.



Apollo - Offer Duration

"Apollo - Offer Duration" taxonomy are used to create and define the available duration of offers.

BMW 13 / 5P / BERLINE 120 AH ATELIER

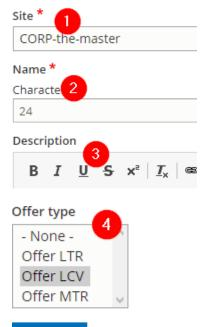


20000

A best pratice when creating duration taxonomy is to create one for each offer type. In that case it will be easier to find which duration if define for which offer type.

Letter taxonomy must not have any offer type defined. Let's see that in the next paragraph.

+	LC	(
	+	24
	÷	36
	÷	48
4	LTR	2
	÷	24
	÷	36
	÷	42



Course	
Save	

Delete

Number	Title	Description
1	Site	Select the desire country you are working on Example: DK
2	Name	Number of months
3	Description	Not used
4	Offer type	Define for which offer type the duration if for (LTR, MTR, LCV)

Further details

We can have the same duration type on different offer type:



But one is define on LTR offer type and the other on LCV offer type.

Offer type	Offer type
- None - 🔷 🔷	- None -
Offer LTR	Offer LTR
Offer LCV	Offer LCV
Offer MTR 🔍	Offer MTR 🔍

Make sure that the taxonomy use for the order are set as "None":

Offer type

- None -	\sim
Offer LTR	
Offer LCV	
Offer MTR	\sim

It will be the same for the offer list page. They must be assigned to an offer type:

Long term need offer				
	[Cars Vans		
Makes Models All	Duration Mileage All	, Budget , All	APPLY	

17 OFFERS



Site *

CORP-the-master

Title *

Characters: 20

Long term need offer

Language

Engli	ish	•
L1161	211	

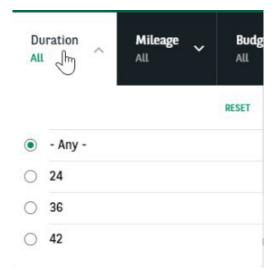
Segment *





In that way only the "LTR" duration taxonomy will be visible on the "LTR" offer list filters. Taxonomy must be in an ascending order to be the same in front-office:

Ŧ



Apollo - Offer Mileage

"Apollo - Offer Mileage" taxonomy are used to create and define the available mileage of offers.

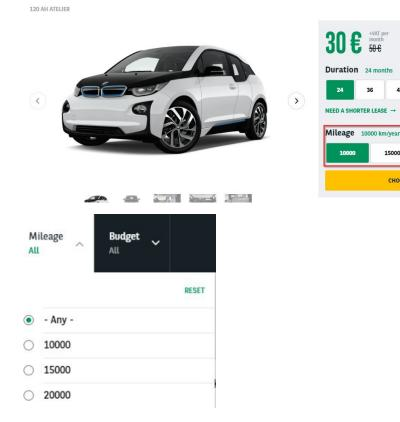
42

15000

2000

CHOOSE THIS OFFER

BMW 13 / 5P / BERLINE 120 AH ATELIER

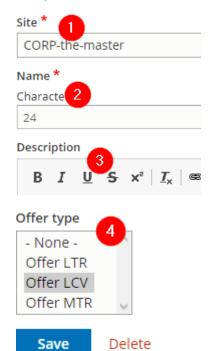


A best pratice when creating mileage taxonomy is to create one for each offer type. In that case it will be easily to find which mileage if define for which offer type.

Letter taxonomy must not have any offer type defined. Let's see that in the next paragraph.



Necessary fields:



Number	Title	Description
1	Site	Select the desire country you are working on Example: DK
2	Name	Number of kilometers
3	Description	Not used
4	Offer type	Define for which offer type the duration if for (LTR, MTR, LCV)

Further details

We can have the same duration type on different offer type:



But one is define on LTR offer type and the other on LCV offer type.

Offer type	Offer type
- None - 🔷 🔷	- None - 🔷
Offer LTR	Offer LTR
Offer LCV	Offer LCV
Offer MTR 🔍	Offer MTR 🔍

Make sure that the taxonomy use for the order are set as "None":

Offer type

- None -	\sim
Offer LTR	
Offer LCV	
Offer MTR	\sim

It will be the same for the offer list page. They must be assigned to an offer type:

Long term need offer				
	[Cars Vans		
Makes Models All	Duration Mileage All	, Budget , All	APPLY	

17 OFFERS



Site *

CORP-the-master

Title *

Characters: 20

Long term need offer

Language

Eng	lish	•
		-

Segment *

.





In that way only the "LTR" duration taxonomy will be visible on the "LTR" offer list filters. Taxonomy must be in an ascending order to be the same in front-office:

Ŧ

Mi	leage 🔨	Budget All	~	
				RESET
۲	- Any -			
0	10000			
0	15000			
0	20000			

Apollo - Offer transmission type

"Apollo - Offer transmission type" taxonomy are used to create and define the transmission type of offers.

DESCRIPTION OF THE BMW 13 / 5P / BERLINE
MPG 15 Doors 5 Fuel type Electrique
Bolte de vitesses Automatique
lecessary fields:
Site *
CORP-the-master
Name* 2
Characters
Automatique
Description 3
B I <u>U</u> S- x ^a <u>I</u> _x ∞ ∞
Number Title Description
1 Site Select the desire country you are working on Example: DK
2 Name Name of the transmission type
3 Description Not used

Apollo - Offer services

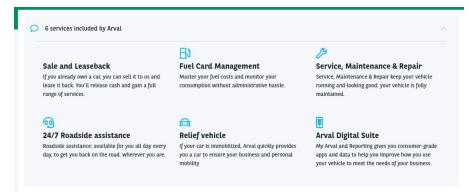
"Apollo - Offer services" taxonomy are used to create and define the services contain in the services pack for offers and/or the service presented to the user in the product and bundle page.

Bundle page:

6 SERVICES INCLUDED BY ARVAL

Service, Maintenance & Repair	^	Insurance and accident management	^
Service, Maintenance & Repair keep your vehicle running and looking good: your vehicle is fully maintained.		We protect you and your vehicle: Arval offers you various cover options, from third party liability damage to full protection and personal injury.	
24/7 Roadside assistance	^	Relief vehicle	^
Roadside assistance: available for you all day every day, to get you back on the road. wherever you are.		If your car is immobilized, Arval quickly provides you a car to ensure your business and personal mobility	
Tire management	^	Arval Digital Suite	^
We check your tires, fit new ones or repair them when needed. We can even store seasonal ones for you.		My Arval and Reporting gives you consumer-grade apps and data to help you improve how you use your vehicle to meet the needs of your business.	

Offer page:

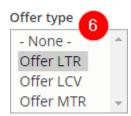


Service pack:

	\bigotimes	Ē	
	Driver 4 services	Business 8 services	Executive 9 services
	15€	20€	25€
	0	۲	0
24/7 Roadside assistance	~	~	~
Arval Active Link / Telematics	~	~	~
Dedicated customer care	~	~	~
Delivery	~	~	~
Fuel Card Management	×	~	~
Insurance and accident management	×	~	~
Relief vehicle	×	~	~
Insurance	×	Insurance mentio O SEE MORE	Insurance mentio O SEE MORE

*Service pack step if you use it

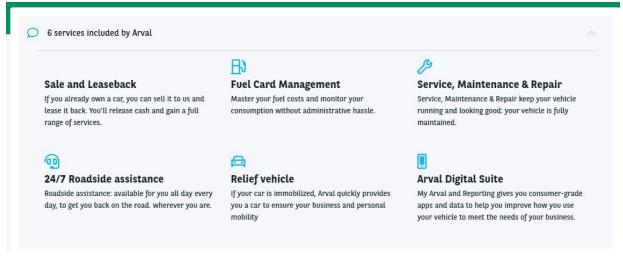
Site *		ADDITIONAL FONT AWESOME SETTINGS
CORP-the-master		Style
Name *		Light This changes the style of the icon. Please note that this
Characters:		icon list for more information.
Service, Maintenance & Repair		Size 2x v This increases icon sizes relative to their container
Icon 3		Fixed Width?
fa- wrench O		Use to set icons at a fixed width. Great to use when
Name of the Font Awesome Icon. See the Font Awesome icon list for valid icon	names, or begin typing for an autocomplete list. I	Adds a border to the icon.
of Fontawesome.		Invert color?
► ADDITIONAL FONT AWESOME SETTINGS		Animation None •
		Use spin to get any icon to rotate, and pulse to have it
Description 5		Pull
B <u>I U</u> S x ^ª <u>I</u> _x ⊕ ≪		None This setting will pull the icon (float) to one side or the o
Service, Maintenance & Repair keep your vehicle running and look	ing good: your vehicle is fully maintained.	Additional Classes icon margin-right-1 Use space separated classes for additional manual icon



Number	Title	Description
1	Site	Select the desire country you are working on Example: DK
2	Name	Service name
3	Icon	Service icon
4	Additional font awesome settings	Style: Light
		Size: X2
		Additional classes: icon margin-right-1
5	Description	Service description
6	Offer type	Selecting an offer type will make the service visible by default on all offer with this corresponding type
		If the service is not to be display on offer but only for "services pack" select none .

Further details

When selecting an offer type on an "offer service" (6) it will display it by default on the offer corresponding to this offer type:



View on offer back-office:

OFFER SERVICES

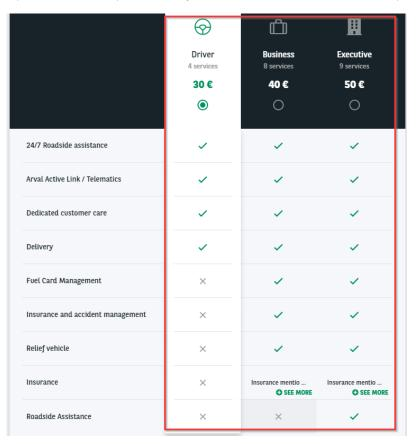
Display the default offer serviceschosen in taxonomy Apollo - Offer services.

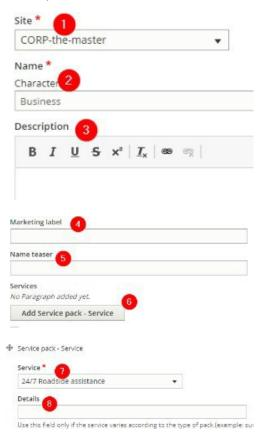
Default offer services

- -24/7 Roadside assistance
- D -Arval Active Link / Telematics
- -Arva Digital Suite
- $D\,$ -Dedicated customer care
- D -Delivery
- -FuelCard Management

Apollo - Offer services pack

"Apollo - Offer services pack" taxonomy are used to create and define the services pack for offers.





Number	Title	Description
1	Site	Select the desire country you are working on Example: DK
2	Name	Services pack name
3	Description	Not used
4	Marketing label	Not used
5	Name teaser	Not used
6	Add service pack	Use to add services in the pack
7	Service	Select the desire service
8	Details	Use to display a mention instead of a "check" icon on service pack overview
		255 caracters maximum.

	Criver 4 services 30 € ©	C Business 8 services 40 €	Executive 9 services 50 €
24/7 Roadside assistance	~	~	~
Arval Active Link / Telematics	~	~	~
Dedicated customer care	~	~	~
Delivery	~	~	~
Fuel Card Management	×	~	~
Insurance and accident management	×	~	~
Relief vehicle	×	~	~
Insurance	×	Insurance mentio SEE MORE	Insurance mentio SEE MORE
Roadside Assistance	×	×	~

Apollo - Option/category-topic

"Apollo - Option/category-topic" taxonomy are used to create and define the equipements and options category for offers.

Equipments (Already available on the offer):

DESCRIPTION OF THE BMW 13 / 5P / BERLINE

🛱 Basics 🛄	Caractéristiques techniques	confort in	térieur et de conduite	🛱 Extérieur	⊘ Sécurité
Niveau de finition	ATELIER	Nombre de portes	5	Année Modèle	2020
Puissance fiscale (CV)	3	Longueur (mm)	4011	Largeur (mm)	1775
Volume du coffre (l)	260	Volume du coffre, siège AR bas (l)	1100	Hauteur (mm)	1598
Empattement (mm)	2570	Norme d'émission	4	Taux CO2 (g/km)	
Carburant	Electrique	Puissance en Ch	167	Poids remorque freinée	: (kg)

Options (Buyable options):

Define and customize your car	
CONFORT INTÉRIEUR ET DE CONDUITE	
Confort	^
Caméra de recul	+ 20 €
Kit fumeur	+ 20 €
Radars de stationnement avant et arrière PDC	+ 20 €
Sièges	^
Sièges avant chauffants	+ 20 €
Visibilité	^
Vitrage calorifuge	+ 20 €

This taxonomy is build with **two level**. First level define the topic of the option/equipment. Second level define the category of the option/equipment. The value and/or price are define directly in the offer.

⊕ Ca	Caractéristiques techniques				
+	Carburant				
+	Dimensions				
+	Infos nationales				
+	Moteur				
+	Performances				
4	Poids				
+	Version				

First level

Necessary fields:

CORP-the-master	•
Name * Characters	
Caractéristiques techniques	
B I U S x ^a I _x @	9 g
on (4)	

	IONAL FONT AWESOME SETTINGS
Style	5
Light	T

This changes the style of the icon. Please note that this is not available

			Comment
1	Site	Select the desire country you are working on Example: DK	
2	Name	Name of the topic	
3	Description	Not used	
4	Icon	Define the icon of the topic	https://fontawesome.com/icons?d=gallery&s=light
5	Style	Always choose light	

DESCRIPTION OF THE BMW 13 / 5P / BERLINE

€ Basics [2 Caractéristiques techniques	s 💮 Confort i	ntérieur et de conduite	🛱 Extérieur	Sécurité
Niveau de finition	ATELIER	Nombre de portes	5	Année Modèle	2020
Puissance fiscale (CV)	3	Longueur (mm)	4011	Largeur (mm)	1775
Volume du coffre (l)	260	Volume du coffre, sièg AR bas (l)	e 1100	Hauteur (mm)	1598

Second level

Necessary fields:

COR	P-th	e-ma	ster		•
Name Chara		2			
Carb	uran	t			
	intio	3			
Descr	ipuo	1.2			

🗌 Is radio </u> 4

For second level ONLY ! Checked the field in accordion will accept juste one value (Radio button)

1	Site	Select the desire country you are working on Example: DK
2	Name	Name of the topic
3	Description	Not used
4	Is radio	For options only. Check this box if only one options must be choose

	Confort d multiple option available	^
•	Caméra de recul	+ 20 €
•	Kit fumeur	+ 20 €
•	Radars de stationnement avant et arrière PDC	+ 20 €

	Confort one option clickable	~
۲	Caméra de recul	+ 20 €
0	Kit fumeur	+ 20 €
0	Radars de stationnement avant et arrière PDC	+ 20 €

Further details

For <u>equiments</u> in front office the category (IvI 2) are not visible. The value (2 & 3) is set directly in the offer.

Front-office:

Basics	Caractéristique	es techniques
2 Niveau de finition	a ATELIER 3	Nom
Back-office (Offer):		
Category		
Version	r	
Торіс		
Caractéristiques te	chniques	
Topic is managed from	m <i>Vocabulary</i>	
Name	2	_
Niveau de finition	9	_
Value ATELIER		_

For <u>options</u> in front office the topic (IvI 1) are not visible. The value (2 & 3) is set directly in the offer.

Front-office:



Back-office (Offer):

Confort intérieur e	t de conduite 🔻	Confort 🦊	•
lame Caméra de recul	2		
rice *			
20,00			

Apollo - Vehicle category

"Apollo - vehicle category" taxonomy are used to create and define the vehicle category.

Categories All	^	Duration All	~	M
			RESE	T Î
÷	Break	ĸ		
¢	Large	family		
B	Minit	ous		
æ	Smal	L		

Necessary fields:

COR	P-th	e-ma	aster			•
Name		2				
Brea	ık					
Descr	riptio	n	3			
				Ix	1	

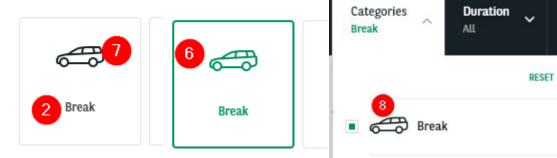
Offer type	
- None - Offer LTR	TIMAGE NOT SELECTED 7
Offer LCV	
Offer MTR 🗸	
Categories associated 5	
- None -	n - n
Apollo - Vehicle category Break	\sim
Compact 🗸	Remove
▼ IMAGE SELECTED 6	Edit
break selected	► RELATIONS
Remove	OFFER LIST FILTER ICON
Edit	Break
Luit	Edit

Number	Title	Description
1	Site	Select the desire country you are working on Example: DK
2	Name	Service name
3	Description	Not used
4	Offer type	Offer type of the category (LTR, LCV, MTR)
5	Categories associated	Not used
6	Image selected	Green visual when picto is selected on the MTR search page
7	Image not selected	Black visual when picto is not selected on the MTR search page
8	Offer list filter icon	Visual on the MTR filter

Mi

CATEGORÍAS

CATEGORÍAS 1 SELECTED



Taxonomy (Corporate)

- <u>Service taxonomy</u>
 - <u>Corporate services</u>
- <u>Newsroom taxonomy</u>
 - <u>Newsroom content type</u> <u>Newsroom theme</u>
- <u>Career taxonomy</u> <u>Career - City</u>

 - <u>Career Contract Type</u> <u>Career - Level of Expertise</u>
 - Career Study Level
 - <u>Career Team Category</u>

Service taxonomy

Corporate services

ok ccftuikd

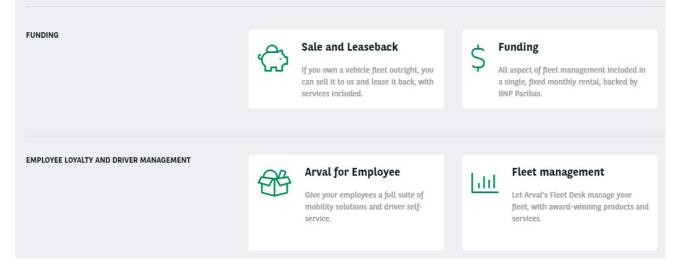
"Corporate services" taxonomy are used to create a short resume of service.

They can be display on the services or mainly on the catalog of all services available in the website.

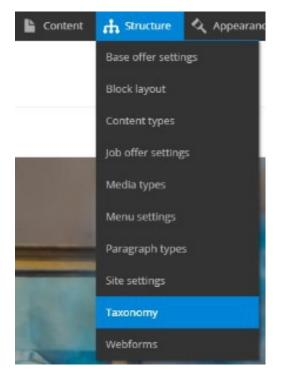
R Θ वि (O_D) **Roadside** assistance Service, maintenance **Tires management Relief vehicle** and repair Market-leading roadside assistance We look after the full life-cycle of Arval can provide you with relief for all drivers, in all countries, 24/7, your tires, from selection to storage vehicle of the same class, when you Service, maintenance and repair are getting you back on the road. and seasonal replacement. need it most. vital to the safety, performance and image of your fleet vehicles. 畿 hU Insurance and accident Fuel card management **Fines management** management test add The Arval Fuel Card provides a quick Traffic fines are issued to Arval, as the vehicle owner - so we can rid and easy payment mechanism, All areas of Insurance and Accident you of the admin hassle. giving you accurate data. Management cover, including vehicle recovery and insurance claims. lorem ipsum more text to see if the

INCLUDED SERVICES

VALUE-ADDED SERVICES



Go in the taxonomy pages:



Search the "Corporate services" line and click on "List terms":

Corporate services

List terms 🔹

Click on edit to modify an existing taxonomy:

Edit 👻

Or click on "Add term" to create one:



Complete all necessary fields:

. 0	
	0
ne* (2)	
aracters: 0	
0	
Lalias 😗	
cify an alternative path by which this dat	a can be accessed. For example, ty
scription	
B I U S x ³ I _x •• ••;	
Cardiab and 5	
English	
he term language code.	
con * 6	0
a-	0
if Fontawesome.	
ADDITIONAL FONT AWESOME	SETTINGS
Style	
Light 🔻	
This changes the style of the icon.	Please note that this is not availa
le* 7	
escription*	
8	
LINK	
URL 9	
	C
Start typing the title of a piece of content	to select it. You can also enter an int
Link text 10	
► RELATIONS	

Number	Title	Description	Comments		
1	Site	Select the desire country you are working on Example: apo_br			
2	Name	Name in the back-office of the taxonomy			
3	URL Alias	Not use			
4	Description	Description in the back-office of the taxonomy			
5	Language	Select the language (Only for multi-languages country)			
6	Icon	Select the icon of the taxonomy:	https://fontawesor	ne.com/icons?d=gallery&s= Regular බ	light Light N @
7	Title	Title of the taxonomy			
8	Description	Description of the taxonomy			
9	URL	Redirection of the taxonomy. Link to the corresponding service page content.			
10	Link text	Not use			
11	Prevent indexation	Always let this box checked			
12	Save	Save the page modification			



Newsroom taxonomy

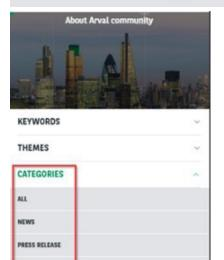
Newsroom content type

"Newsroom content type" taxonomy are used to create a category for the News

page. They will be available when creating a news and in the filters of the newsroom.

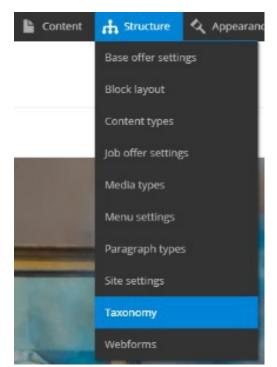
Three types of categories are available basically: News, Press release, Ressource.

Home / Newsroom			Latest About Arval c		רים איז		
\odot			4				
VIEW EDIT	DELETE REVIS	ONS CLONE	TRANSLATE				
	к	YWORDS ~	THEMES ~		TIMELINE ~		RESET ALL
ALL	ŀ	EWS		PRESS RELEASE		RESSOURCES	



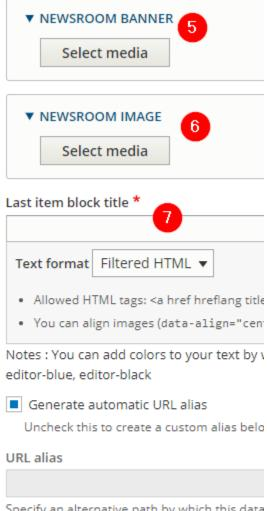
Go in the taxonomy pages:

RESSOURCES



Search the "Corporate services" line and click on "List terms":

Newsroom content type	List terms 👻		
Click on edit to modify an existing taxonomy:		13373	Edit
Or click on "Add term" to create one:			
Add term			
Complete all necessary fields:			
site * 🚺 - Select a value - 🗸 🗸			
Language English V			
Name* 3 Characters: 0			
Description 4			
B I <u>U</u> S x ² I _x == =			



Specify an alternative path by which this data



Number	Title	Description
1	Site	Select the desire country you are working on Example: apo_br
2	Language	Select the language (Only for multi-languages country)
3	Name	Name of the category
4	Description	Description in the back-office of the taxonomy
5	Newsroom banner	Not use
6	Newsroom image	Not use
7	Last item block title	Not use. Put the "name" to be ble to save.
8	Prevent indexation	Always let this box checked
9	Save	Save the page modification

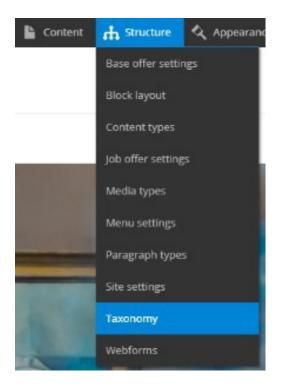
Newsroom theme

"Newsroom theme" taxonomy are used to create a theme for the News page.

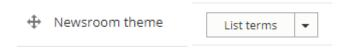
They will be available when creating a news and in the filters of the newsroom.

	KEYWORDS ~	THEMES ^	CATEGORIES ~	TIMELINE ~		RESET ALL
ALL	BUSINESS LEASE		CORPORATE COMMUNIC	CATION	DIGITAL NEWS	
1			1			
ELECTRIC VEHICLES	INNOVATION		SAFETY			
			^			
About Arval commu	nity					
KEYWORDS	~					
THEMES	^					
ALL						
BUSINESS LEASE						
CORPORATE COMMUNICATION						
DIGITAL NEWS						
ELECTRIC VEHICLES						
INNOVATION	\bigcirc					
SAFETY						

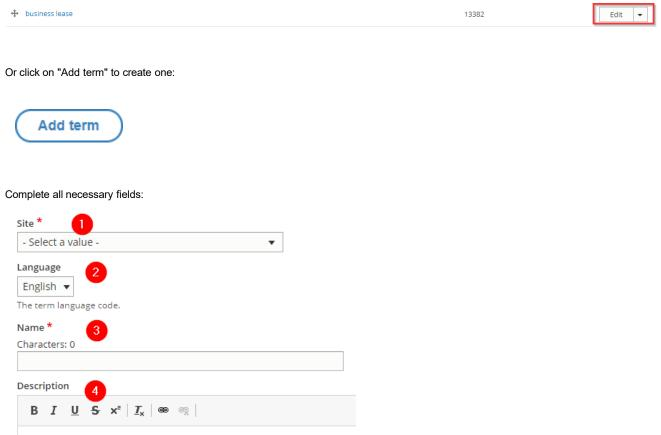
Go in the taxonomy pages:

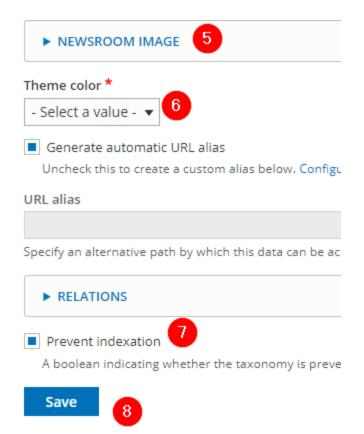


Search the "Corporate services" line and click on "List terms":

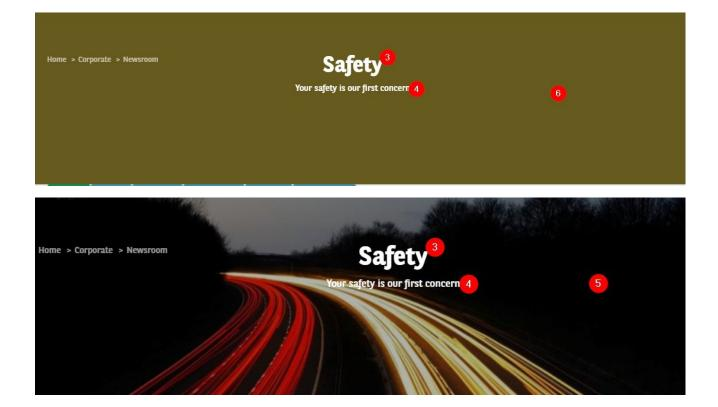


Click on edit to modify an existing taxonomy:





Number	Title	Description	
1	Site	Select the desire country you are working on Example: apo_br	
2	Language	Select the language (Only for multi-languages country)	
3	Name	Name of the category	
4	Description	Description in the back-office of the taxonomy	
5	Newsroom image	Header image of the theme	
6	Theme color	Will be use as header if no "Newsroom Image" is define 1 Darker green 2 Dark green 3 Pine green 4 Green 5 Light green 6 Brown 7 Teal 8 Blue 9 Black	
7	Prevent indexation	Always let this box checked	
8	Save	Save the page modification	



Career taxonomy

Career - City



.atitude	
51.47879	
nter either in d	ecimal 51.47879 or sexagesimal format 51° 28' 43.644'
inter either in d	ecimal <i>51.47879</i> or sexagesimal format <i>51° 28' 43.644'</i>

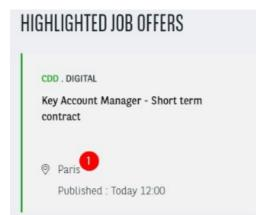
Number	Title	Description
1	Name	Name of the City
2	Geolocation	Will be use for a job locator

Job offer page:

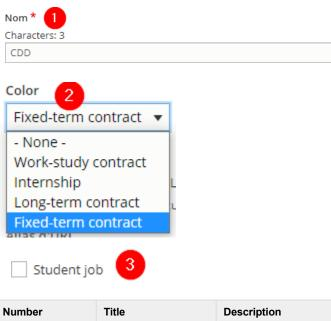


ALL OFFERS

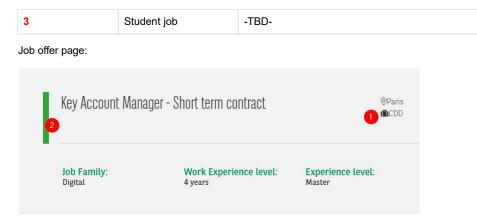
"Career - highlighted job offers" paragraph:



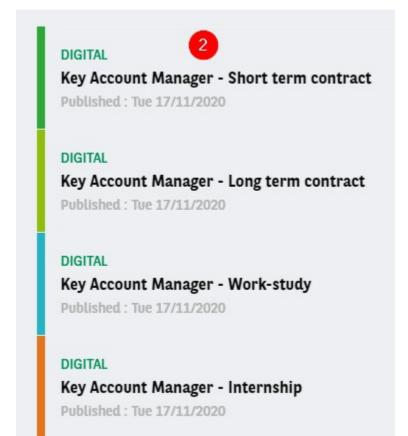
Career - Contract Type



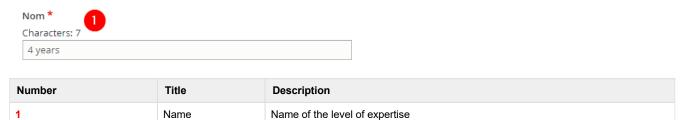
Number	Title	Description
1	Name	Name of the contract type
2	Color	Define a color regarding the topic available in BO

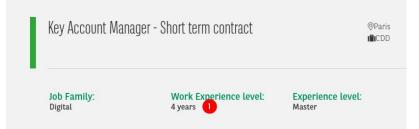


"Career - All offers" paragraph:



Career - Level of Expertise





Career - Study Level

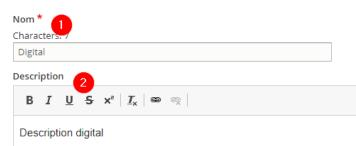
Nom * Characters:	1		
Characters:	: 6	 	
Master			

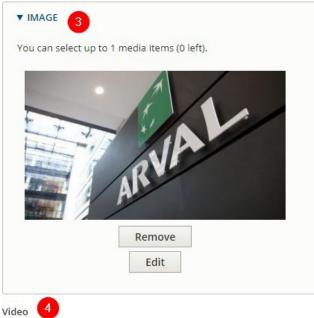
Number	Title	Description
1	Name	Name of the level of expertise

Job offer page:

I	Key Account Manager - Short term contract			©Paris ∎CDD
1	Job Family: Digital	Work Experience level: 4 years	Experience level: Master	

Career - Team Category





https://www.youtube.com/watch?v=282-rWEylHI

Number	Title	Description
1	Name	Name of the team category
2	Description	Description of the team category Will be visible on the team category page itself
3	Image	Will be visible on the team category page itself and the job offer page associated to this category
4	Video	Will be visible on the job offer page associated to this category

Category page:



Job offer page:

